

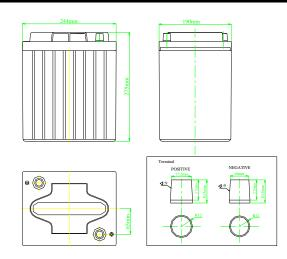
Specifications

No	minal Voltage	6V		
Rated Capacity (20 hour rate)		245AH		
	Total Height (with terminals)	275mm(10.83inches)		
Dimension	Height	275mm(10.83inches)		
	Length 244mm(9.61	244mm(9.61inches)		
	Width	190mm(7.48inches)		
	Weight	Approx.32.3kg (71.21lbs)		

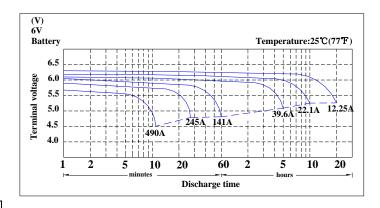
Characteristics

G		20 hour ra	245AH				
Capa		10 hour ra	221AH				
77 F (25°C)	5 hour ra	198AH				
Internal I	Resistance	Full charg	1.4mΩ				
Capacity affected by Temperature (20 hour rate)		104°F (40°C	102%				
		77°F(25°C	100%				
		32F(0°C)	85%				
		5°F(-15°C)	65%				
Self-Discharge 77F (25°C)		Capacity a	91%				
		Capacity a	82%				
		Capacity a	64%				
Standard	Terminal	AP					
Max. Discharge Current 77F(25°C)		2000A (5s)					
R	leserve Capacit	ty	@ 25Amps	457Min			
(Minute	s to5.25V at 80	F(27°C)	@ 75Amps	120Min			
Charging	Cruh	Initial Cha	nall				
(Constant	Cycle	7.25V~7.45V/77°F(25°C)					
Voltage)	Float	6.8V~6.9V/77F(25°C)					
	1						

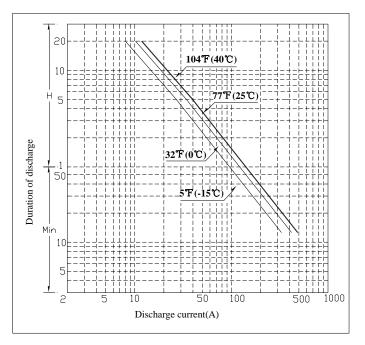
AGM Technology VRLA Battery



Discharge characteristics $77^{\circ}F(25^{\circ}C)$



Duration of discharge vs. Discharge current



Constant Current Discharge Rating Amperes @ 77 °F (25°C)

Cut off voltage V/cell	30M	45M	1H	2H	3Н	5H	8H	10H	12H	20H	24H
1.75V	217.8	163.3	137.1	74.9	55.4	38.9	26.7	22.1	18.8	12.3	10.3

FULLRIVER

DC BATTERIES

This information is generally descriptive only and is not intended to make or imply any representation, guarantee or warranty with respect to any cells and batteries. Cell and battery designs/specification are subject to modification without notice. Contact Fullriver for the latest information.